

AGM Presentation

28 November 2022



Disclaimer



This presentation has been prepared by INOVIQ Limited ("INOVIQ" or the "Company") based on information available to it as at the date of this presentation. This presentation contains general and background information about the Company's activities current as at the date of the presentation and should not be considered to be comprehensive or to comprise all the information that an investor should consider when making an investment decision and does not contain all information about the Company's assets and liabilities, financial position and performance, profits and losses, prospects, and the rights and liabilities attaching to the Company's securities necessary to make an investment decision. The information in this presentation should be read in conjunction with the Company's other periodic and continuous disclosure announcements lodged with the Australian Securities Exchange (ASX), available at www.asx.com.au. The information in this presentation is based on the Company's own information and estimates and has not been independently verified. The Company is not responsible for providing updated information and assumes no responsibility to do so. Any investment in the Company should be considered speculative and there is no guarantee that they will make a return on capital invested, that dividends would be paid, or that there will be an increase in the value of the investment in the future.

This Presentation may contain certain "forward-looking statements" that are based on management's beliefs, assumptions and expectations and on information currently available to management. The words "expect", "anticipate", "estimate", "intend", "believe", "guidance", "should", "could", "may", "will", "predict", "plan" and other similar expressions are intended to identify forward-looking statements. Any indications of, and guidance on, future operating performance, earnings, financial position and performance are also forward-looking statements. Forward-looking statements, opinions and estimates provided in this Presentation are based on assumptions and contingencies which are subject to change without notice, as are statements about market and industry trends, which are based on interpretations of current market conditions.

Actual results, performance or achievements could be significantly different from those expressed in, or implied by, these forward-looking statements. No representation, warranty or assurance (express or implied) is given or made in relation to any forward-looking statement by any person (including INOVIQ or any of its advisers). In particular, no representation, warranty or assurance (express or implied) is given that the occurrence of the events expressed or implied in any forward-looking statements in this Presentation will actually occur. Actual operations, results, performance, targets or achievement may vary materially from any projections and forward-looking statements and the assumptions on which those statements are based.

Nothing contained in this Presentation constitutes investment, legal, tax or other advice. This Presentation does not purport to be all inclusive or to contain all information which its recipients may require in order to make an informed assessment of the Company's prospects.

You should note that any past performance is given for illustrative purposes only and should not be relied on as (and is not) an indication of the Company's views on its future financial performance or condition. Past performance, including past share price performance, of INOVIQ cannot be relied on as an indicator of (and provides no guidance as to) future performance including future share price performance.



Vision



Our vision is to enable earlier and more accurate detection of cancer and other diseases to improve treatment options, patient outcomes and survival



INOVIQ summary





Next-generation exosome capture tools and precision diagnostics



Patented technology platforms for biomarker isolation and detection



Products in-market for exosome research & bladder cancer



Multi-product cancer diagnostics pipeline targeting large global markets



Compelling early data in breast and ovarian cancers



Multiple key inflection points over next 12 months



Key company metrics



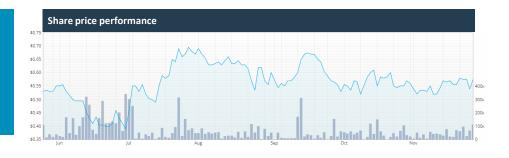
\$13.5m Cash at bank¹ 92,018,702 Ordinary shares²

\$0.575
Share price²

\$52.9m Market capitalisation²

A\$607k
Ave monthly cash burn

34.8% Top 20 holders²





Broad development pipeline provides multiple shots on goal

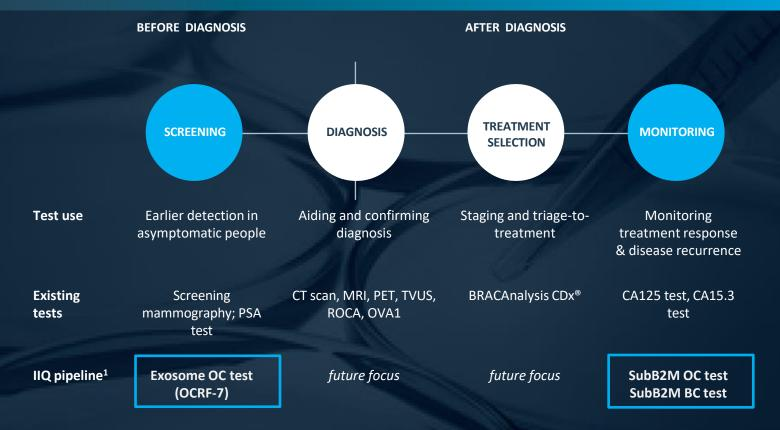


PRODUCT	INDICATION	PLATFORM	USE	RESEARCH	ASSAY DEVELOPMENT	CLINICAL DEVELOPMENT	REGISTRATION
hTERT ¹	Bladder Cancer	ICC	Adjunct to cytology		-	-	★ In-market
EXO-NET-RUO	Exosome Capture	Device	Research tool				★ In-market
Exosome-OC ² (OCRF-7)	Ovarian Cancer	Multiomic	Screening				
SubB2M-BCM	Breast Cancer	Immunoassay	Monitoring		•		2023
SubB2M-OCM	Ovarian Cancer	Immunoassay	Monitoring		•		2023
SubB2M-SPR	Multi-cancer	SPR	Risk assessment		•		
SubB2M-PCS	Prostate Cancer	Immunoassay	Detection	-			
SubB2M-PaC	Pancreatic Cancer	Immunoassay	Detection	-			
BARD1-Ovarian ³	Ovarian Cancer	Immunoassay	Detection				
BARD1-Breast ³	Breast Cancer	Immunoassay	Detection	•			



Multiple tests for different cancers and uses in the diagnostic pathway







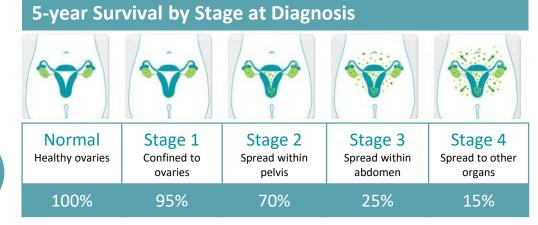
Ovarian cancer



UNMET NEED for earlier and more accurate tests for **OC** detection and monitoring







100.0% - 80.0% - 60.0% - 40.0% -	100.0%	50.0% 74.0% 80.0%	89.0% 92.4% 53.5%	80.0%	
0.0% -	S2M-SPR	CA125	OVA1	ROMA	
	■ Se	ns (I-II) Sens	(I-IV) ■Spec		

Current Guidelines			
Screening	No tests recommended to SCREEN asymptomatic women aged 50 - 74 years for ovarian cancer		
Monitoring	CA125 blood test approved to MONITOR treatment response and recurrence in people diagnosed with OC		

SOURCE: GLOBOCAN (IARC) 2020; www.cancer.org; www.cancer.net; www.cancerresearchuk.org



Exosome-based ovarian cancer screening test



Collaboration with UQ to develop world-first exosome-based ovarian cancer screening test¹

- EXO-NET technology used for fast and accurate and scalable exosome isolation
- UQ's OCRF-7 validated in a retrospective casecontrol study achieving over 90% accuracy for detection of stage I / II ovarian cancer³
- UQ project funded via a \$2.7m MRFF² grant
- INOVIQ has the **exclusive option to license** the development and commercialisation rights
- Meets critical need for early detection of ovarian cancer to improve women's health outcomes and help save lives

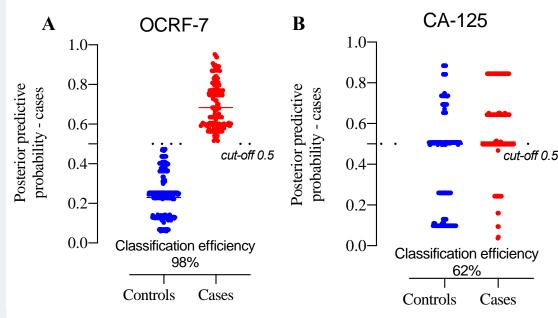


FIGURE: Retrospective case (n = 153): control (n= 312) study comparing accuracy of OCRF-7 algorithm to CA-125 assay




Exosome-based OC test | Plans



Next-steps

- Ovarian Cancer 97 Study: To establish that EXO-NET is fit-for-purpose for the downstream analysis of plasma extracellular vesicle associated microRNA and protein and for use in MRFF Ovarian Cancer Screening Study (UQ)
- 2. OC 250 Study: Analytical Validation study including plasma and serum comparison
- OC 3000 Study: Clinical Validation study using 3000 samples obtained from the UKCTOCS study (Case: control ratio = 1:2)

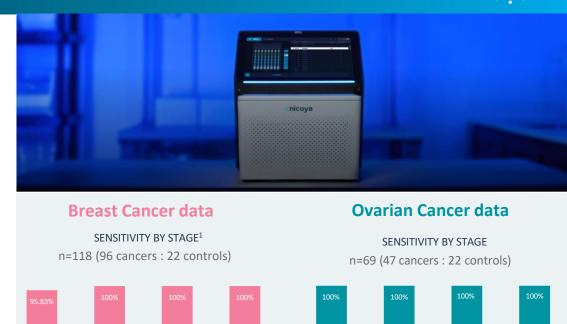


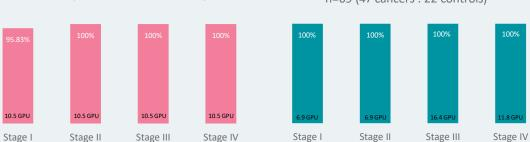


SubB2M-based SPR test for cancer risk assessment



- POC data in case-control studies showed the SubB2M-based SPR test detected:
 - Ovarian Cancer at 100% sensitivity and 100% specificity across all stages (n = 69) ^{1,2}
 - Breast Cancer at 95% sensitivity and 100% specificity across all stages (n = 118) 1,2,3
- Commenced transfer, development and evaluation of SubB2M-based SPR test on Nicoya's next-gen Alto digital SPR instrument⁴
- In development for cancer risk assessment in conjunction with approved screening tests
- Potential for further development as a multi-cancer detection test





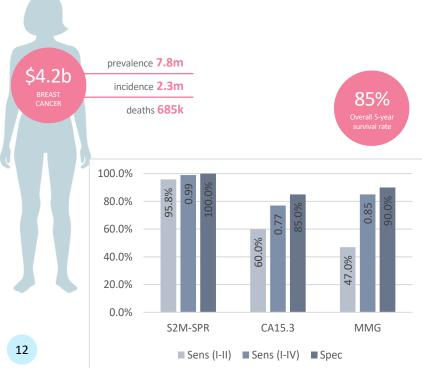


2. Samples provided by Victorian Cancer Biobank

Breast cancer

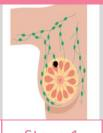


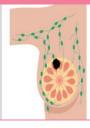
UNMET NEED for earlier and more accurate tests for BC detection and monitoring

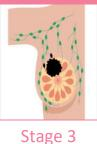


5-year Survival by Stage at Diagnosis











Stage 0 Non-invasive <2cm

O Stage 1
ve Invasive tumour
<2.5cm

Stage 2
Tumour <5cm +/axillary LN

Tumour >5cm & spread ax LN

Stage 4
Spread to other organs

100%

98%

90%

70%

O F o /

25%

Current Guidelines

Screening	Mammography recommended to SCREEN asymptomatic women aged 50 - 74 years for breast cancer
Monitoring	CA15.3 approved to MONITOR treatment response and recurrence in people diagnosed with BC

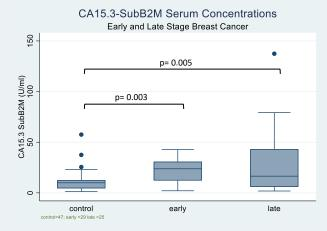


SubB2M-based Breast Cancer monitoring test



- SubB2M-based immunoassay development, optimisation and validation underway at ResearchDx^{1,2}
- Commenced breast cancer clinical study (BC95) to evaluated performance of SubB2M-CA15.3 by cancer stage
- Interim data are encouraging and indicate that both early- and late-stage breast cancer samples can be discriminated from cancer-free (controls) samples.
- Next step is to establish reproducibility of the assay

BC 95 Study: Breast Cancer Clinical Study



Kruskal-Wallis Test chi² = 13.7, p = 0.001, Pair-wise comparisons – Dunn's Test (Bonferroni) .The median value and interquartile ranges are presented.



SubB2M Breast Cancer monitoring study



Intended use: A blood test to aid in monitoring breast cancer recurrence

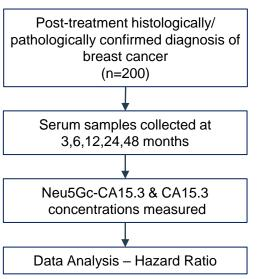
Prospectively Collected Retrospectively Analysed Longitudinal Breast Cancer Study			
Study Design	Prospective Longitudinal Clinical Cohort Study		
Objective	CA15.3 is still a widely used test for monitoring breast cancer, although recent reports discourage its routine use because of low sensitivity. This is a prospective study to evaluate the efficacy of Neu5Gc-CA15.3 (a cancer-specific glycovariant) in monitoring breast cancer recurrence.		
Description	200 patients with a histologically/pathologically confirmed diagnosis of breast cancer and recurrence or metastasis after surgery. Peripheral venous blood collected every 3 to 6 months. Serum concentrations of Neu5Gc-CA15.3 (INOVIQ) and CA15.3 (Elecsys® CA 125 II (Roche)) will be measured at different follow-up time points.		
Clinical Samples	Previously bio-banked samples		
Primary Outcome Measure	Neu5G-CA15.3 not inferior to CA15.3 (as assessed by Cox proportional hazards models with a time-varying indicator)		
Secondary Outcome Measure	Sensitivity of Neu5Gc-CA15.3 > CA15.3		

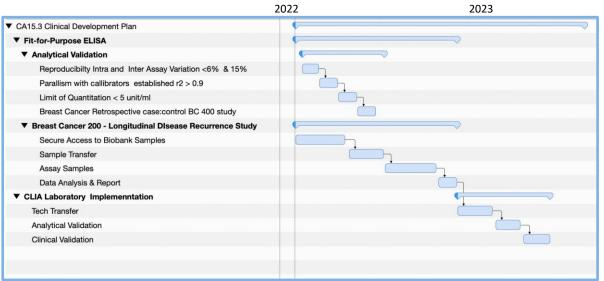


SubB2M Breast Cancer monitoring study (cont.)



Intended use: A blood test to aid in monitoring breast cancer recurrence







Commercialisation strategy



Diagnostics:

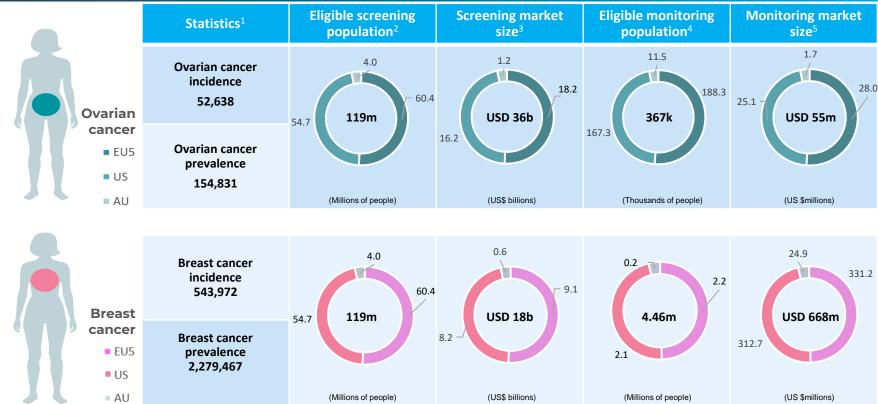
- Initial market entry in US
- Via LDT to IVD commercialisation pathways
- Contracted ResearchDx for development & validation of SubB2M-based immunoassays
- Partner with CLIA-accredited high complexity Lab for commercialization of tests as LDTs

Laboratory Developed Test (LDT)	In Vitro Diagnostic (IVD)
CLIA	FDA 510k clearance / PMA approval
Development & validation in a single laboratory	Larger-scale clinical studies required
Laboratory partner	Distribution partner
Diagnostic service provided to laboratories and clinicians	Kits for sale to hospitals, clinical laboratories and doctors' offices
Faster and lower cost, delivers early revenue & establishes market acceptance	Slower and higher cost, delivers wider clinical adoption & revenue growth



Market potential | Screening and monitoring



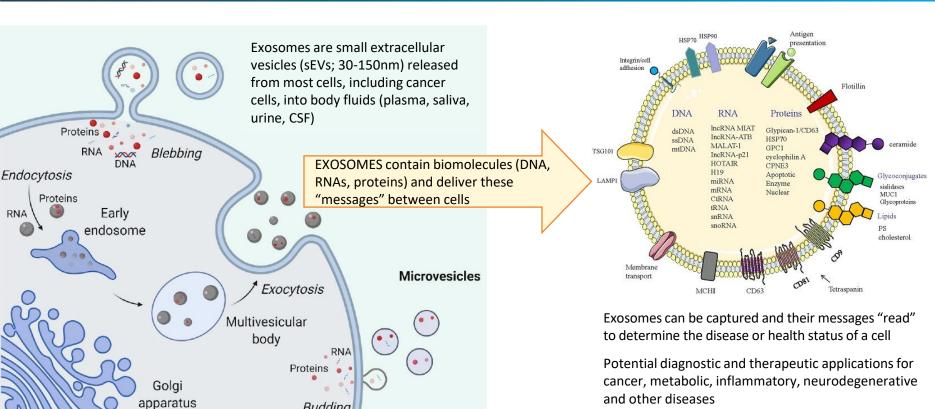




Exosomes | Diagnostic and therapeutic potential

Buddina







EXO-NET | Exosome isolation tools



- **EXO-NET pan-exosome capture** is a 'research use only' (RUO) product for isolation of exosomes from body fluids
- Meets and unmet need for **rapid**, **efficient and scalable isolation** of exosomes
- **Suitable** for biomarker discovery, research & development phases of future exosome-based diagnostics & therapeutics
- Expanding EXO-NET pipeline including TEXO-NET for cancer EVs, NEURO-NET for bdEVs¹, automated and HTP EXO-NET solutions compatible with routine pathology workflows
- Collaborating with KOLs to validate EXO-NET for cancer, inflammatory, metabolic and neurodegenerative diseases
- **Direct sales** of EXO-NET products to Universities & Research Institutes
- Partnered with Percorso Life Sciences for contract sales team & logistics services in the US to accelerate commercial roll-out⁴
- Initial sales campaign to >1000 researchers is expected to deliver results in 1H CY2023



GLOBAL MARKET OPPORTUNITY FOR EXOSOME RESEARCH MARKET

US\$661 million



EXO-NET | Speed, purity and yield advantages



FAST	Easy and convenient workflow with EV capture in 15 minutes
SAMPLE VERSATILITY	Optimal solution for very low volume and rare samples from plasma, urine, saliva
HIGH YIELD	High yield and capture of EVs from various biofluids
PURITY	Reduced co-isolation of contaminants and high enrichment of EV RNA and protein markers
DOWNSTREAM COMPATIBILITY	Compatible for use with most downstream applications (qPCR, Mass Spec, ELISA)
CUTOMIZABLE	Customizable to isolate specific EV subpopulations for use in target disease indications
SCALABLE	Suitable for automation and high-throughput screening

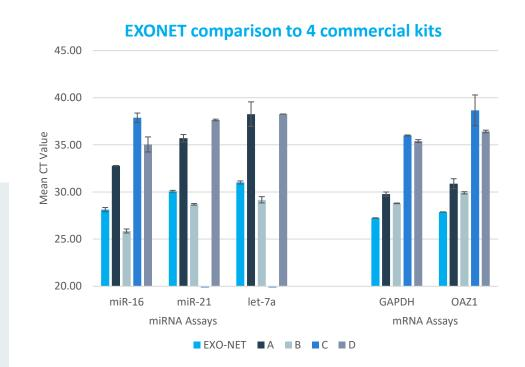
EXO-NET I Efficient Isolation of plasma EV derived RNAs



EXONET outperforms or is equivalent to 4 commercial EV isolation kits for recovery of EV micro RNA (miRNA) and messenger (mRNA) as indicated by lower CT values.^{1,2}

"The use of a scalable exosome isolation tool such as INOVIQ's EXO-NET product is critical to enable the commercialisation of routine exosome-based tests that can be used in pathology laboratories worldwide."

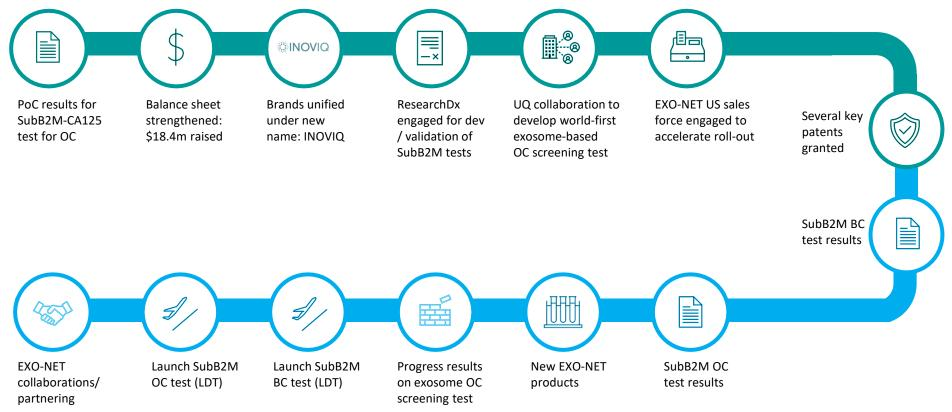
Associate Professor Carlos Salomon Gallo Head of Exosome Biology Laboratory, University of Queensland





Key achievements of 2022 and catalysts for 2023







Outlook



Focus on execution, capability building and growth

Dx pipeline advancement

- •Complete clinical studies for SubB2M-based tests for BC & OC monitoring
- Validate SubB2M-based SPR test for risk assessment across multiple cancers
- Progress case-control studies for exosome-based OC test

New product development

- Develop and validate new EXO-NET disease-specific and automated/HTP products
- •New (in-house & partnered) exosome-based diagnostics

EV capabilities expansion

• Completed EV core facility upgrade, establishing cell culture facility & GMP facility to enable discovery-to-diagnostic and potential future therapeutic solutions

Partnering for growth

• Expand research collaborations and commercial partnerships for EV-based diagnostics (short-term) & therapeutics (longer-term) opportunities

Commercialisation

- •Sales of EXO-NET research tools in AU and US first, then expand to Europe & Asia
- •Launch of Dx products in US first, then expand to other AU, Europe & Asia
- Potential licensing revenues for use of INOVIQ IP for Dx and Tx applications



Board and Management





DR GEOFF CUMMING PhD *Non-Executive Chairman*

Healthcare and biotechnology director with extensive diagnostics industry experience.

Previously Managing Director Roche
Diagnostic Systems (Oceania), MD/CEO
Biosceptre International Ltd and MD/CEO of
Anteo Diagnostics Ltd.

Currently NED AnteoTech Ltd.



MAX JOHNSTON
Non-Executive Director

Healthcare industry director and international business leader with extensive experience across medtech, pharmaceuticals, consumer healthcare and consumer goods.

Previously President and CEO of Johnson & Johnson Pacific, NED of PolyNovo Ltd and CannPal Animal Therapeutics Ltd, and Chairman of AusCann Ltd

Currently NED of Medical Developments International Ltd & Tissue Repair Ltd, and interim CEO of PolyNovo Ltd.



PHILIP POWELL

Non-Executive Director

Healthcare industry director and chartered accountant with extensive investment banking experience specialising in capital raisings, IPOs, mergers and acquisitions and other transactions across pharma, food and agriculture.

Previously at OAMPS Ltd and Arthur Andersen, and NED at Polynovo Ltd and Medical Developments International Ltd.

Currently NED RMA Global Ltd.



Prof ALLAN CRIPPS AO PhD
Non-Executive Director

Distinguished academic, clinical scientist and health services leader, having made significant contributions in immunology, diagnostics and health services.

Previously Pro Vice Chancellor (Health) at Griffith University where he was responsible for the establishment of the Health Faculty including the School of Medicine.

Currently Professor Emeritus at Griffith University and NED of Neurotech International Ltd.



DR LEEARNE HINCH *Chief Executive Officer*

Experienced biotechnology CEO with expertise in corporate development, capital raising, product development, commercialisation and licensing.

Past leadership and consulting roles in ASXlisted biotechnology, multinational and private companies across diagnostics, devices, therapeutics and animal health including Eustralis Pharmaceuticals, HealthLinx, OBJ, Holista Colltech, Virbac & Mars.



DR GREG RICE PhD
Chief Scientific Officer

Internationally recognised scientist with over 30 years' experience and a successful track record in oncology research, biomarker trials and diagnostics commercialisation.

Previous leadership roles in academia and industry including UQ, Baker Heart Institute, UoM, Monash & HealthLinx.



MARK EDWARDS
CFO & Company Secretary

Highly experienced finance executive with expertise in financial leadership and management, corporate governance, investor relations and corporate transactions.

Previous senior roles in ASX listed pharmaceutical, medical device and healthcare companies including Medical Developments International and Cogstate.



Dr ROCCO IANNELLOBusiness Development and Licensing Director

Senior business development professional and research scientist with experience in IP commercialisation, business development and licensing across medical devices & pharmaceuticals.

Strong Australian and international networks across government, academia, industry and venture capital. Previous senior roles at Monash, Ward Medication Management & Gordagen Pharmaceuticals.





Contacts

INOVIQ Ltd 23 Normanby Road Notting Hill VIC 3168 Australia p. +61 3 9548 7586 e. info@inoviq.com w. www.inoviq.com

